
6th International Conference on Cloud System & Big Data Engineering (CONFLUENCE-2016)

RELIABILITY IN CLOUD COMPUTING SYSTEMS



Dr. Bahman Javadi

School of Computing, Engineering and Mathematics Western Sydney University, Australia

WESTERN SYDNEY
UNIVERSITY







OUTLINE

- Introduction and Background
- Resource and Service Failures
- Cloud Reliability
- Case Study: Failure-aware Hybrid Cloud Architecture
- Results
- Conclusions
- Issue, Challenges and Open Questions





DEFINING RELIABILITY

- Reliability means different things to different people.
 - A researcher defines reliability as accurate web site content. The more up-to-date and impartial the information, the more reliable it is.
- The term **reliability** refers to the ability of a computer-related hardware or software component to consistently perform according to its specifications





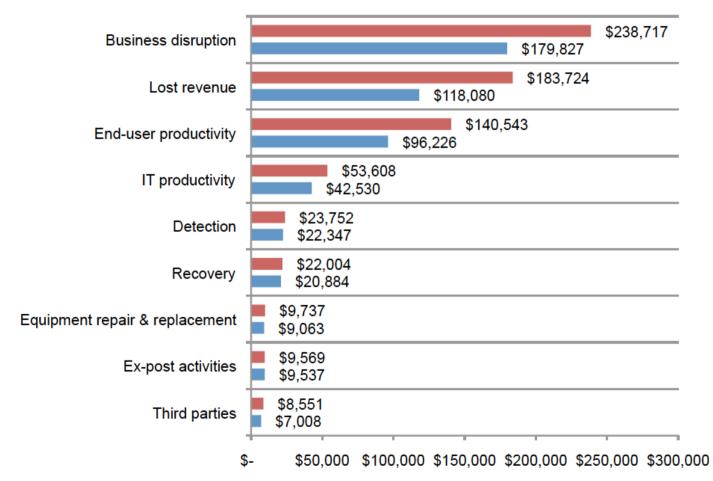
RELIABILITY IN CLOUD COMPUTING

- Reliability is a critical challenge in Cloud Computing environments.
- Reliability have huge impact on service providers
 - Business Disruption
 - Lost Revenues
 - Customer Productivity Loss

WESTERN SYDNEY UNIVERSITY

IMPACT OF CLOUD OUTAGE



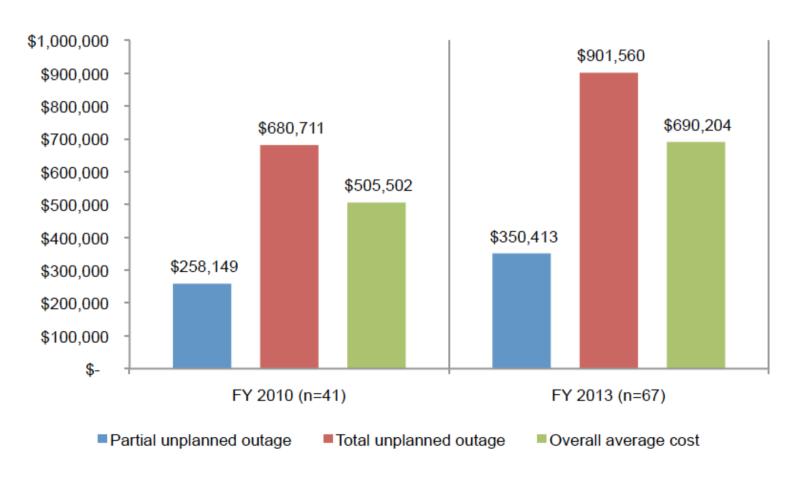


^{*} Ref: Calculating the Cost of Data Center Outages, Ponemon Institute© Research Report

WESTERN SYDNEY UNIVERSITY

COST OF CLOUD OUTAGE



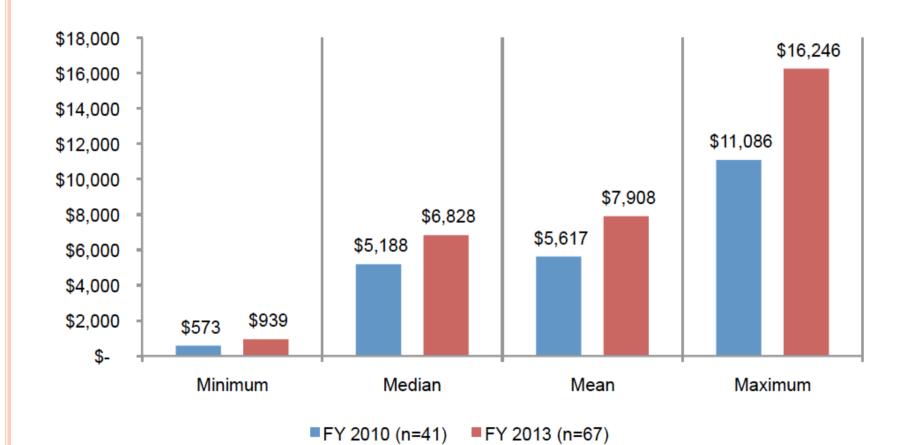


^{*} Ref: Calculating the Cost of Data Center Outages, Ponemon Institute© Research Report

WESTERN SYDNEY

UNIVERSITY





^{*} Ref: Calculating the Cost of Data Center Outages, Ponemon Institute© Research Report

COST PER MINUTE





RESOURCE AND SERVICE FAILURES

- A **failure** is an event that makes a system fail to operate according to its specifications.
 - Service Failure
 - Resource Failure
- Service Failure is a service unavailability caused by resource failures.

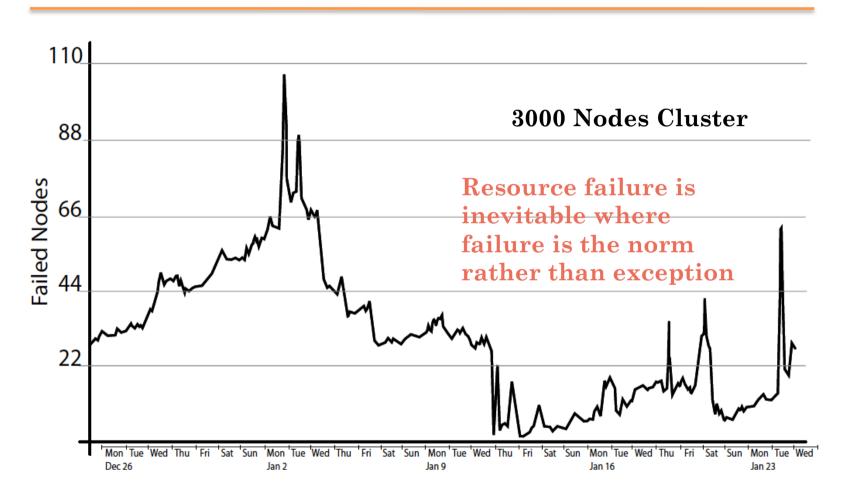
• Resource Failure is resource unavailability caused by an incident.





NODE FAILURE AT FACEBOOK









RESOURCE FAILURES

- Resource failure is inevitable where failure is the norm rather than exception.
- Microsoft Datacenter
 - AFR = 8%
 - N = 100,000 nodes
 - F = 22 node failures per day





TCP/IP

CLOUD SERVICE RELIABILITY

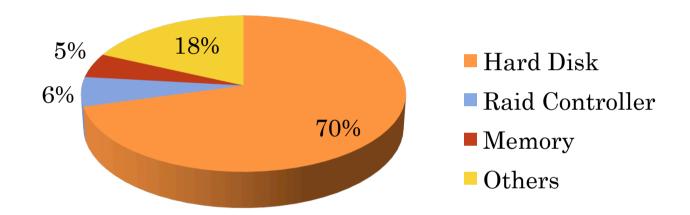
• Providing Reliable Service over unreliable resources

Application Layer Reliable services Transport Layer Internet Layer Unreliable resources **Network Access** Layer

CLASSIFYING FAILURES OF SERVER







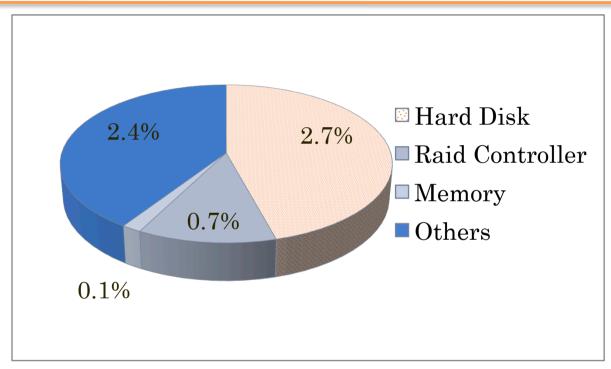
Hard disks are the not only the most replaced component, they are also the most dominant reason behind server failure!!

Vishwanath, Kashi Venkatesh, and Nachiappan Nagappan. "Characterizing cloud computing hardware reliability." Proceedings of the 1st ACM symposium on Cloud computing. ACM, 2010.

FAILURE RATE FOR COMPONENTS

WESTERN SYDNEY
UNIVERSITY





The cost of per server repair (which includes downtime; IT ticketing system to send a technician; hardware repairs) is \$300. This amounts close to 2.5 million dollars for 100,000 servers.

Vishwanath, Kashi Venkatesh, and Nachiappan Nagappan. "Characterizing cloud computing hardware reliability." Proceedings of the 1st ACM symposium on Cloud computing. ACM, 2010.





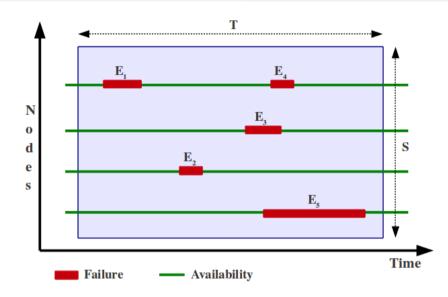
FAILURE CORRELATION

- Correlation in Failures → overlapped failures
 - Spatial
 - Temporal
- Spatial correlation means multiple failures occur on different nodes within a short time interval.
- Temporal correlation is the skewness of the failure distribution over which means failure events exhibit considerable **autocorrelation** at small time lags, so the failure rate changes over time.

WESTERN SYDNEY LINIVERSITY

V

FAILURES IN SERVICE



• The sequence of overlapped failures

$$H = \{F_i \mid F_i = (E_1, ..., E_n), T_s(E_{i+1}) \le T_e(E_i)\}$$

• Downtime of the service

$$D = \sum_{\forall F_i \in H} (max\{T_e(F_i)\} - min\{T_s(F_i)\})$$





CHALLENGE IN CLOUD RELIABILITY

- Resource Redundancy
 - Have more backup resources to tolerate the failures
 - Power consumption
 - Hiding failures
- Checkpointing
 - Keep saving the state of applications to recover from the failures
 - Overhead
 - Complexity
- Failure Model
 - Adapting the knowledge of failure pattern into resource provisioning and resource management





CASE STUDY

- Hybrid Cloud Systems
 - Public Clouds
 - Private Clouds (Less Reliable)

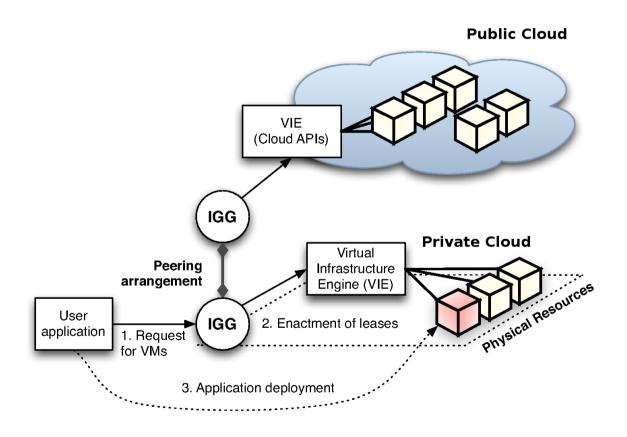


- Resource Provisioning in Hybrid Cloud
 - Users' QoS (i.e., deadline)
 - Resource failures
- Taking into account
 - Workload model
 - Failure characteristics
 - Failure correlations
 - Failure model

WESTERN SYDNEY UNIVERSITY

HYBRID CLOUD ARCHITECTURE









WORKLOAD MODEL

- Scientific Applications
 - Potentially large number of resources over a short period of time.
 - Several tasks that are sensitive to communication networks and resource failures (*tightly coupled*)
- User Requests
 - Type of virtual machine;
 - Number of virtual machines;
 - Estimated duration of the request;
 - Deadline for the request (optional).







PROPOSED APPROACHES

• Knowledge-free Approach

- No Failure Model
- Using failure correlation
- Three brokering policies

• Knowledge-based Approach

- Failure Model
- Generic resource provisioning model
- Two brokering policies (cost-aware)

Workload model

- Request size
- Request duration



PROPOSED POLICIES



- Size-based Strategy
 - Spatial correlation: multiple failures occur on different nodes within a short time interval
 - Strategy: sends wider requests to more reliable public Cloud systems
 - Mean number of VMs per request
 - $\circ P_1$: probability of one VM
 - \circ P_2 : probability of power of two VMs

$$\overline{S} = P_1 + 2^{\lceil k \rceil}(P_2) + 2^k (1 - (P_1 + P_2))$$

• Request size: two-stage uniform distribution (l, m, h, q)

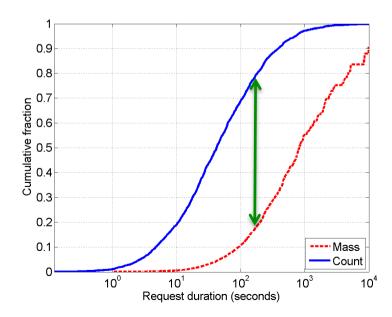
$$k = \frac{ql + m + (1 - q)h}{2}$$





PROPOSED POLICIES (CONT.)

- Time-based strategy
 - Temporal correlation: the failure rate is timedependent and some periodic failure patterns can be observed in different time-scales
 - Request duration: are long tailed.



- The mean request duration
 - Lognormal distribution in a parallel production system

$$\overline{T} = e^{\mu + \frac{\sigma^2}{2}}$$





PROPOSED POLICIES (CONT.)

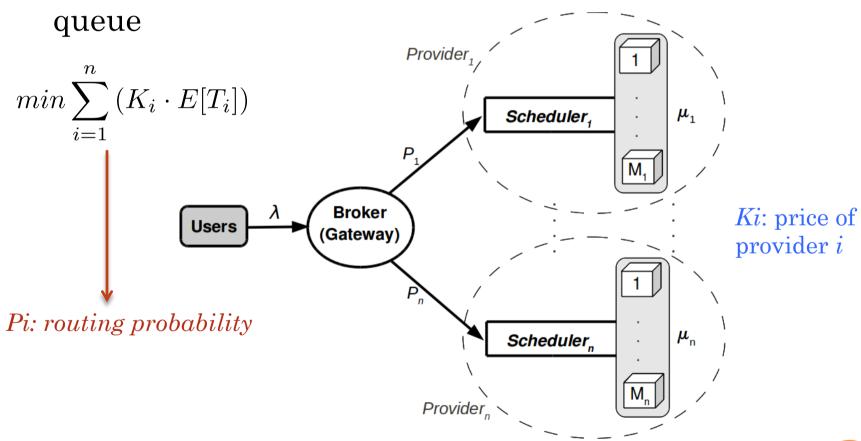
- Area-based strategy
 - Making a compromise between the size-based and time-based strategy
 - The mean area of the requests

$$\overline{A} = \overline{T} \cdot \overline{S}$$

- This strategy sends long *and* wide requests to the public Cloud,
- It would be more conservative than a *size-based* strategy and less conservative than a *time-based* strategy.

KNOWLEDGE-BASED APPROACH: WESTERN SYDNEY UNIVERSITY GENERIC RESOURCE PROVISIONING MODEL

Model based on routing in distributed parallel



WESTERN SYDNEY

W

Model Parameters

• Using Lagrange multipliers methods, we obtained the routing probability as follows:

$$P_i = \frac{\mu_i}{\lambda} - \frac{\sum_{i=1}^n \mu_i - \lambda}{\lambda} \cdot \frac{\sqrt{K_i \eta_i}}{\sum_{i=1}^n \sqrt{K_i \eta_i}}$$

Private Cloud service rate

$$\mu_s = \left(\frac{\overline{W}}{M_s \cdot \tau_s} \underbrace{t_a + t_u}_{t_a} + L_s\right)^{-1}$$

• Public Cloud service rate

$$\mu_c = \left(\frac{\overline{W}}{M_c \cdot \tau_c} + L_c\right)^{-1}$$




ADAPTIVE POLICIES



- Adaptive with Random Sequence (ARS)
 - Routing probabilities (*Pi*)
 - Dispatch using *Bernoulli* distribution
- Adaptive with Deterministic Sequence (ADS)
 - Routing probabilities (*Pi*)
 - Dispatch using *Billiard* sequence

$$i_b = \min_{\forall i} \left\{ \frac{X_i + Y_i}{P_i} \right\}$$





SCHEDULING ALGORITHMS



- Scheduling the request across private and public Cloud resources
- Two well-know algorithms where requests are allowed to leap forward in the queue
 - Conservative backfilling
 - Selective backfilling

$$XFactor = \frac{W_i + T_i}{T_i}$$

- VM Checkpointing
 - VM stops working for the unavailability period
 - The request is started from where it left off when the node becomes available again



1

PERFORMANCE EVALUATION

- CloudSim Simulator
- Performance Metrics
 - Deadline violation rate
 - Slowdown $Slowdown = \frac{1}{M} \sum_{i=1}^{M} \frac{W_i + max(T_i, bound)}{max(T_i, bound)}$
 - Cloud Cost on EC2

$$Cost_{pl} = (H_{pl} + M_{pl} \cdot H_u) C_n + (M_{pl} \cdot B_{in}) C_x$$

- Workload Model
 - Parallel jobs model of a multi-cluster system (i.e., DAS-2)

Input Parameters	Distribution/Value	
Inter-arrival time	Weibull ($\alpha = 23.375, 0.2 \le \beta \le 0.3$)	
No. of VMs	Loguniform $(l = 0.8, m, h = log_2 N_s, q = 0.9)$	
Request duration	Lognormal $(2.5 \le \mu \le 3.5, \sigma = 1.7)$	
P_1	0.02	
P_2	0.78	



PERFORMANCE EVALUATION (CONT.)



- Failures from Failure Trace Archive (FTA)
 - http://fta.scem.uws.edu.au/
 - Grid'5000 traces
 - o 18-month
 - 800 events/node

Parameters	Description	Value (hours)
t_a	Mean availability length	22.25
σ_a	Std of availability length	41.09
t_u	Mean unavailability length	10.22
σ_u	Std of unavailability length	40.75

Synthetic Deadline

$$d_i = \begin{cases} st_i + (f \cdot ta_i), & \text{if } [st_i + (f \cdot ta_i)] < ct_i \\ ct_i, & \text{otherwise} \end{cases}$$

- *f*: stringency factor
- *f*>1 is normal deadline (e.g., *f*=1.3)

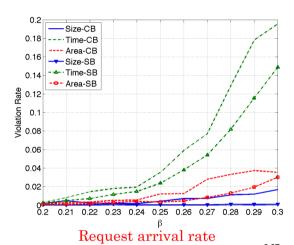
$$M_s = M_c = 64$$

WESTERN SYDNEY UNIVERSITY

SIMULATION RESULTS



Violation rate (knowledge-free policies)



0.1 0.09 0.08 0.07 Time-CB Area-CB Size-CB - Time-SB - Time-SB - Time-SB - Area-SB

0.07 0.06 0.06 0.05 0.05 0.04 0.04 0.04 0.04 0.04 0.05

Request size

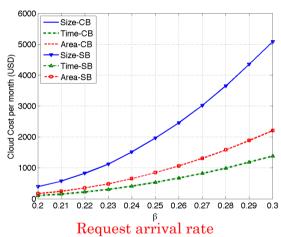
Request duration

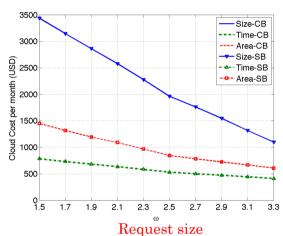


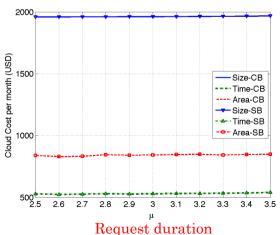


SIMULATION RESULTS (CONT.)

• Cloud Cost on EC2 (knowledge-free policies)





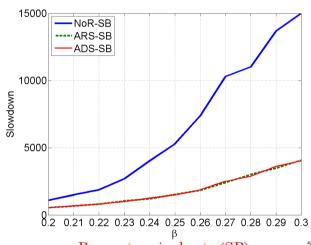


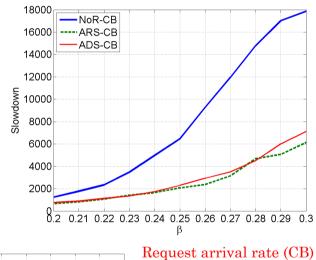




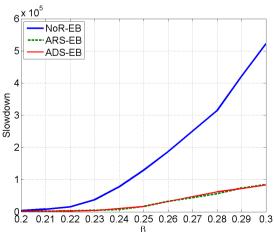
SIMULATION RESULTS (CONT.)

Slowdown (Knowledge-based policies)





Request arrival rate (SB)



Request arrival rate (EB)

32



DISCUSSIONS



- Improve performance and reliability of hybrid Cloud
 - Knowledge-free approach: 32% in terms of deadline violation and 57% in terms of slowdown while using 135\$/month on EC2
 - Knowledge-based approach: 4.1 times in terms of response time while using 1200\$/month on EC2





CONCLUSIONS

- Reliability is a critical challenge in Cloud Computing environments and needs more attention.
- Resource failures are inevitable, however we need to manage them to provide reliable services
- We need more reliability-aware resource provisioning policies for Cloud system





OPEN QUESTIONS

- Recourse Failures vs. Energy Consumption for Cloud Systems
 - How they are related?
- Reliability-as-a-Service (RaaS) in Cloud Computing
 - Providing reliability on demand based on the users' requirements (e.g., Amazon Spot Instances)
- Cost Model for Resource Failures in Cloud Systems
 - Repair Replacement

WESTERN SYDNEY UNIVERSITY

REFERENCES



- o Bahman Javadi, Parimala Thulasiraman, Rajkumar Buyya, "Enhancing Performance of Failure-prone Clusters by Adaptive Provisioning of Cloud Resources, Journal of Supercomputing", 63(2) (2013) 467-489.
- o Bahman Javadi, Jemal Abawajy, and Rajkumar Buyya, "Failure-aware Provisioning for Hybrid Cloud Infrastructure", Journal of Parallel and Distributed Computing, 72 (10) (2012) 1381-1331. . ScienceDirect TOP25 Most Downloaded Articles
- Bahman Javadi, Jemal Abawajy, and Richard O. Sinnott, "Hybrid Cloud Resource Provisioning Policy in the Presence of Resource Failures" 4th IEEE International Conference on Cloud Computing Technology and Science (CloudCom 2012), Taipei, Taiwan, December 2012, pp. 10-17. **Best Paper Finalist Award**.
- Bahman Javadi, Parimala Thulasiraman, Rajkumar Buyya, "Cloud Resource Provisioning to Extend the Capacity of Local Resources in the Presence of Failures", 14th IEEE International Conference on High Performance Computing and Communications (HPCC-2012), Bradford, UK, June 2012, pp. 311-319.

WESTERN SYDNEY UNIVERSITY



Thank You

